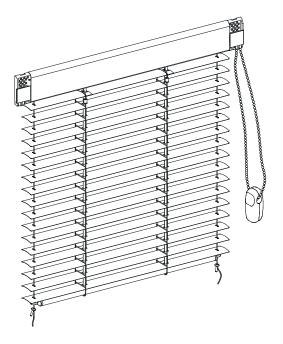

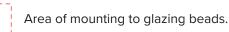
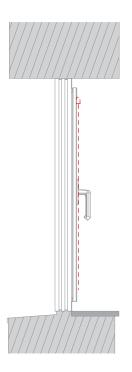


Measurement manual for InLight Venetian Blinds 16mm/25mm

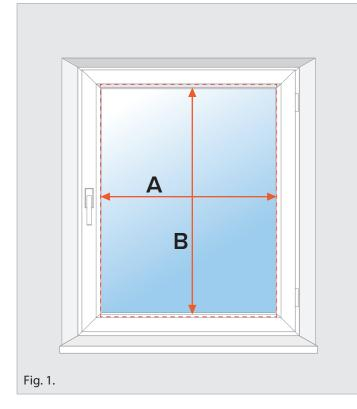













Measurements for installation to the glazing bead



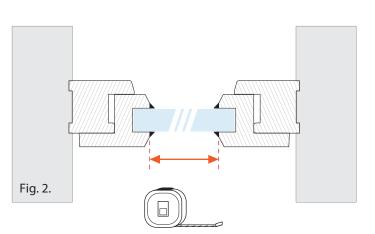
In order to ensure the most accurate measurements, please enter the width and height of window panes, together with the thickness of the glazing gasket (fig.2.).

When specifying the assumed width in the configurator, enter the measurement value reduced about 2mm:

width = A - 2mm

Example: 700 - 2 = 698mm

By entering the height in the configurator, enter the measurement value reduced by 2mm:



height = B - 2mm

Example: 1300 - 2mm = 1298mm

